# State of New Hampshire Department of Health and Human Services

# **Trend in Data during COVID-19**

Division for Children, Youth and Families

April 7, 2020

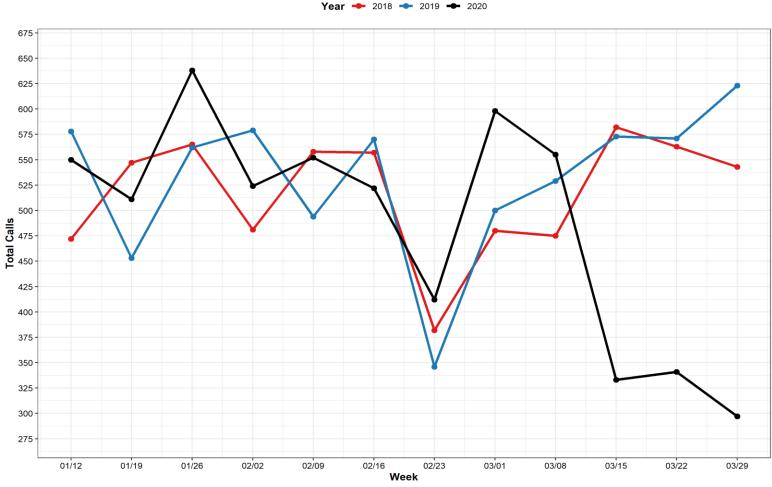




NH

#### **Child Protection Central Intake Data**

Weekly Calls to Intake: Comparing 2018 - 2020, Weeks 3 - 14



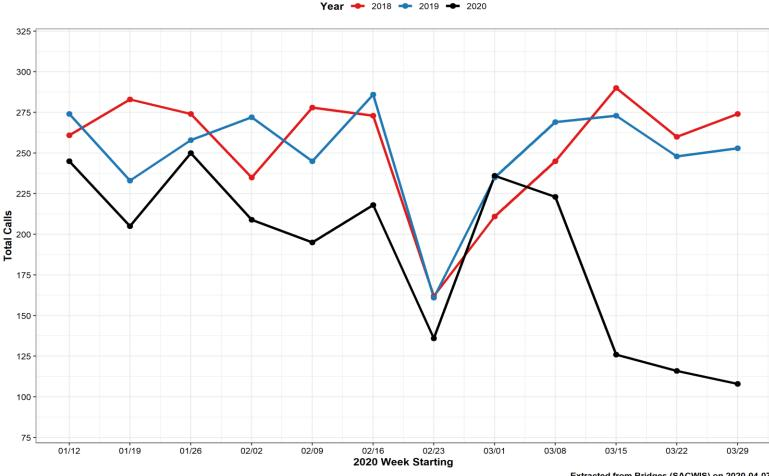


Extracted from Bridges (SACWIS) on 2020-04-07

NH

### Screened In Referrals (accepted for further assessment)

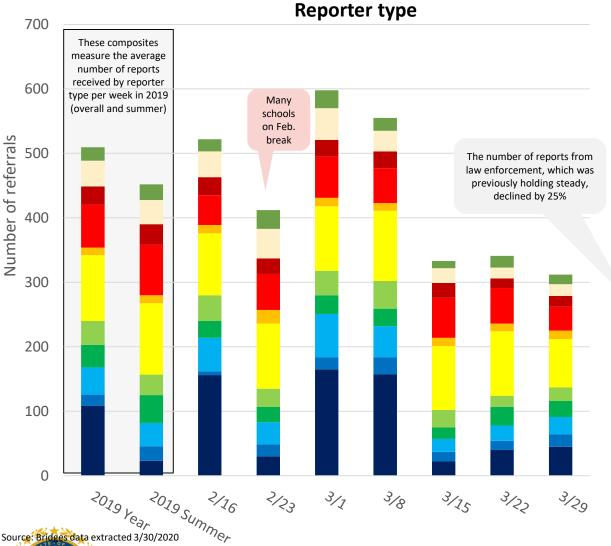
Weekly Screened In Referrals: Comparing 2018 - 2020, Weeks 3 - 14 **Based on Referral Date** 





Extracted from Bridges (SACWIS) on 2020-04-07

## Child Protection Referrals by Reporter Type (Preliminary)



Change in number of reports by reporter category for most recent week			
Category	% change from overall composite	% change from Week 13 to 14	# from Week 14
School/Childcare	-58%	13%	45
CPSW	7%	36%	19
Mental Health	-36%	13%	27
Other	-28%	-14%	25
Social Worker (incl. school social workers)	-44%	24%	21
Law Enforcement	-27%	-25%	75
Court/Probation/GAL	13%	8%	13
Parent/Guardian/Family	-44%	-33%	37
Anonymous/Unknown	-40%	13%	17
Medical	-55%	6%	18
Other Comm. Agency	-28%	-17%	15
Total	-39%	-9%	312

Why this matters: tracking referrals by reporter helps us monitor the impact of COVID-19 on our reporting network and identify groups we could activate to look out for kids and support families

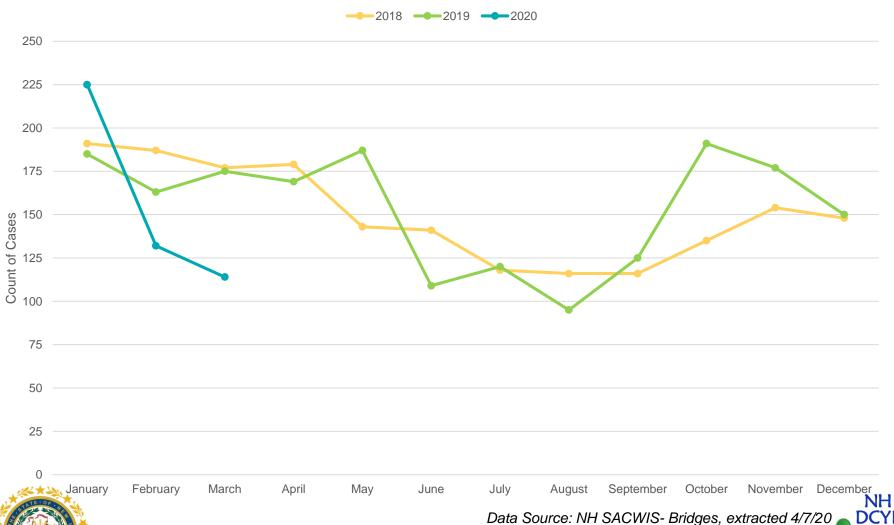
Week Beginning

Source: Bridges data extracted 4/6/2020

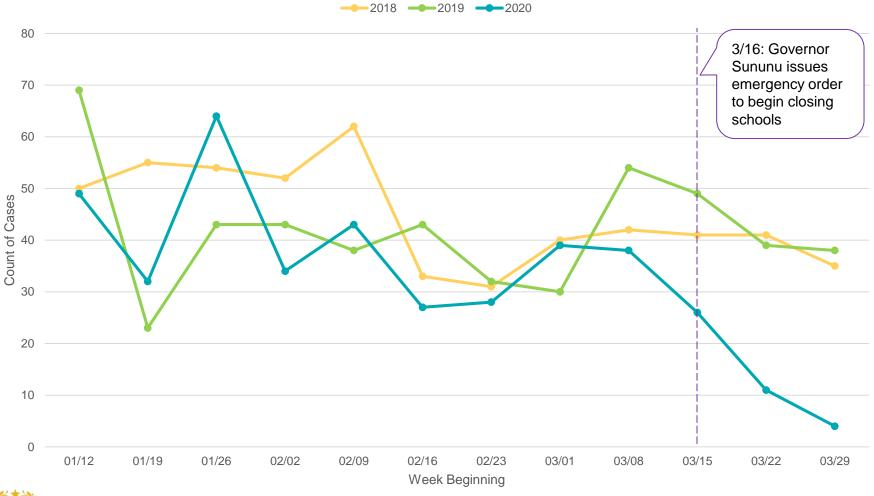


#### **Juvenile Justice Case Data**









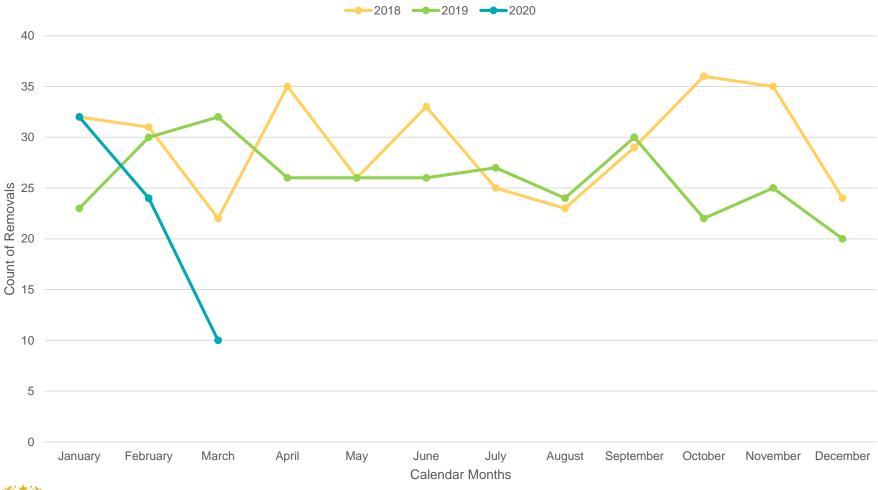


Data Source: NH SACWIS- Bridges, extracted 4/7/20



NH DCYF



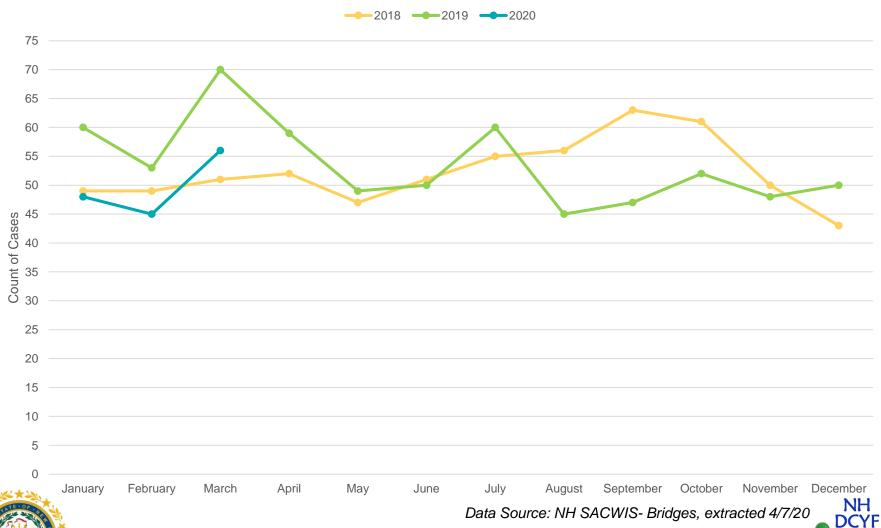




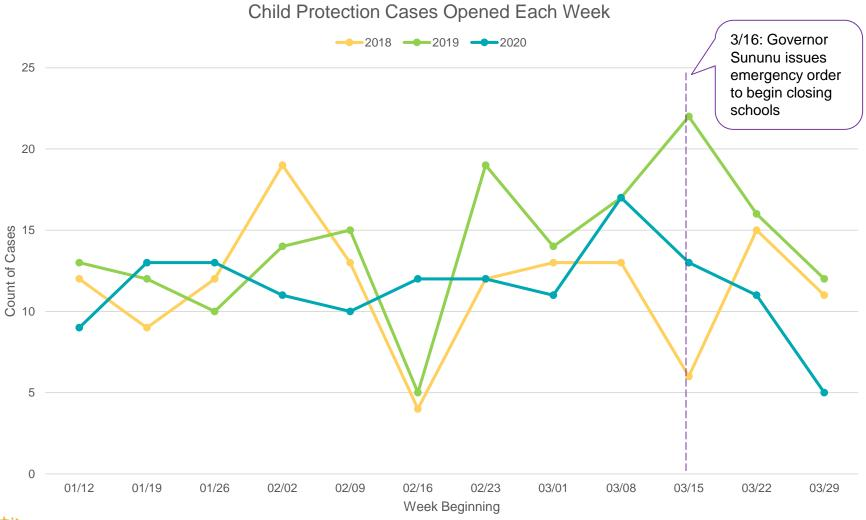
Unduplicated count of youth each month, each year

Data Source: NH SACWIS- Bridges, extracted 4/7/20





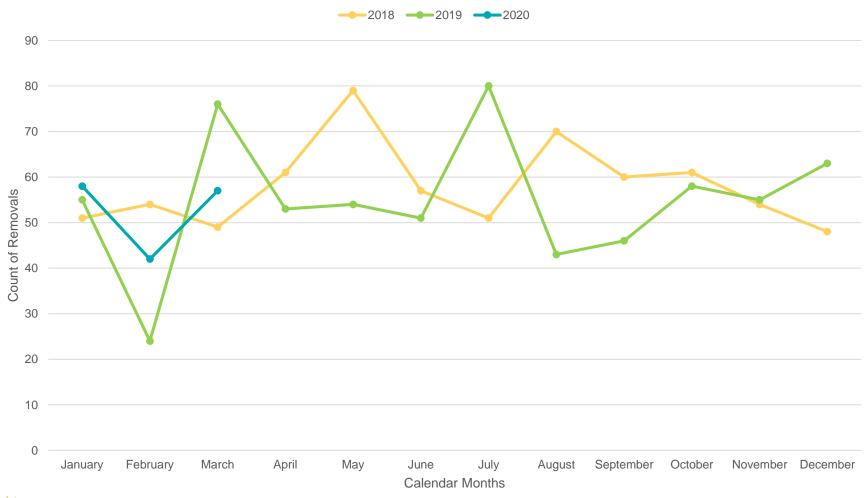
NH DCYF





Data Source: NH SACWIS- Bridges, extracted 4/7/20







Unduplicated count of youth each month, each year

Data Source: NH SACWIS- Bridges, extracted 4/7/20 NH